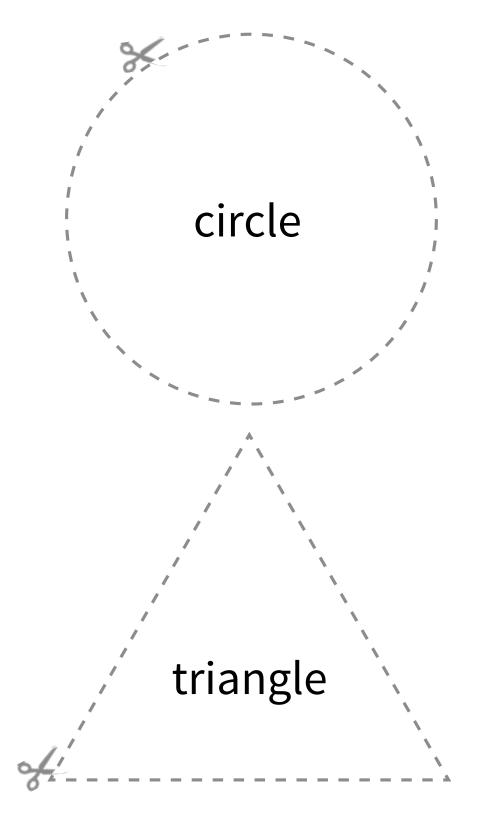


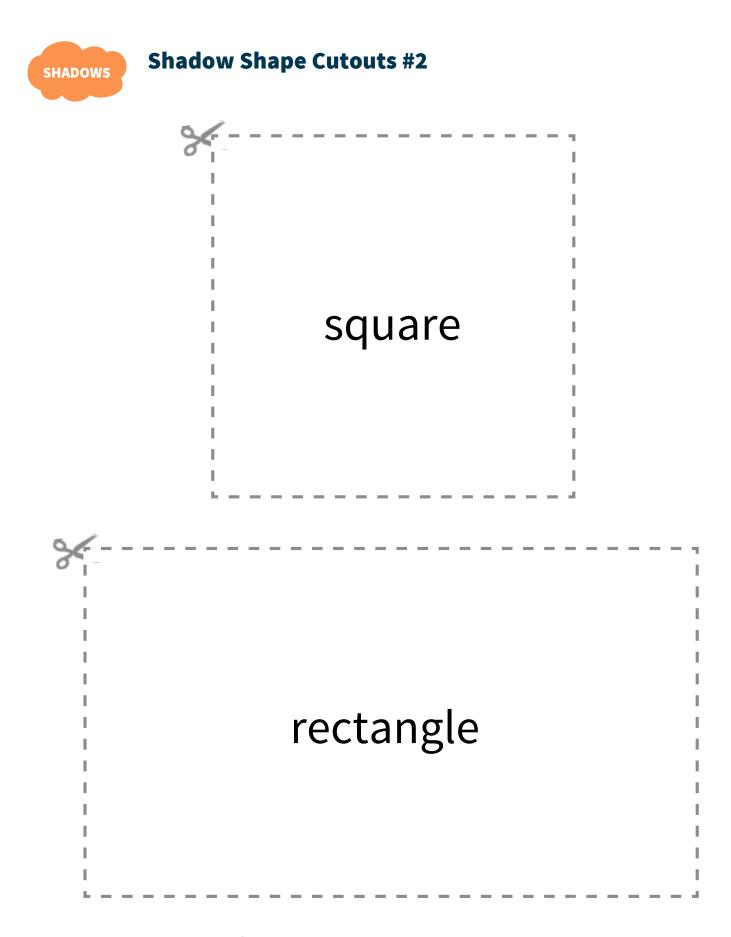
Shadow Shape Cutouts #1

Instructions: Copy the shapes onto heavy card paper, if possible. Cut along the dotted line and tape each shape onto a popsicle stick handle.





The art, characters, and related indicia on this material are trademarks of First 8 Studios @WGBH. [®]/© 2021 WGBH Educational Foundation. All Rights Reserved. This material is based upon work supported by the National Science Foundation under Grant No. DRL-1813280. Any opinions, findings, and conclusions or recommendations expressed in this material are those of the author(s) and do not necessarily reflect the views of the National Science Foundation.

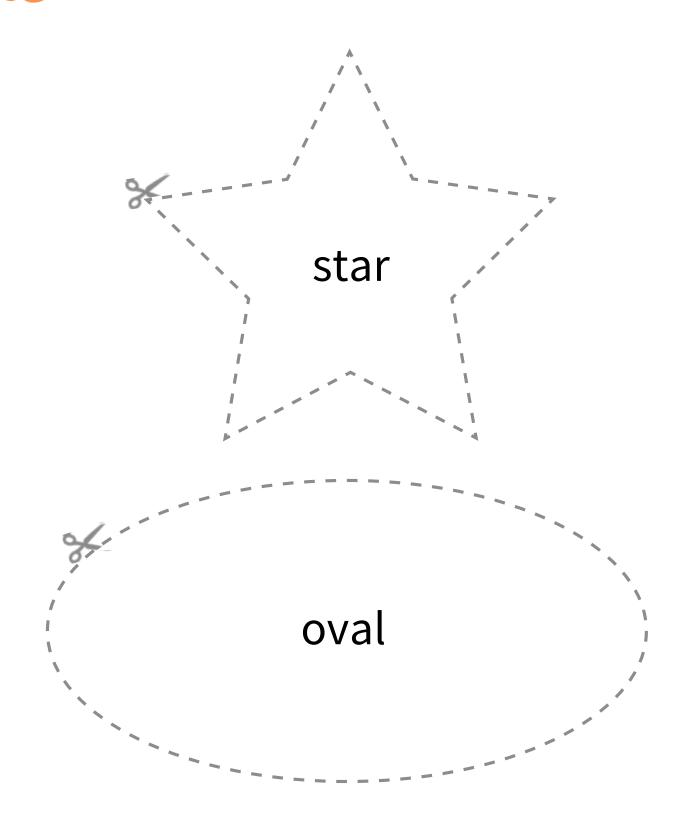




The art, characters, and related indicia on this material are trademarks of First 8 Studios @WGBH. [®]/© 2021 WGBH Educational Foundation. All Rights Reserved. This material is based upon work supported by the National Science Foundation under Grant No. DRL-1813280. Any opinions, findings, and conclusions or recommendations expressed in this material are those of the author(s) and do not necessarily reflect the views of the National Science Foundation.









The art, characters, and related indicia on this material are trademarks of First 8 Studios @WGBH.®/© 2021 WGBH Educational Foundation. All Rights Reserved. This material is based upon work supported by the National Science Foundation under Grant No. DRL-1813280. Any opinions, findings, and conclusions or recommendations expressed in this material are those of the author(s) and do not necessarily reflect the views of the National Science Foundation.